



-Or

to



JUNE 21/25 <u>2023</u>



of the Champions

Mini Gr.3 – Mini Gr.3 Under 10 Race Director Events' Notes

The way

www.wsk.it








WSK OPEN SERIES rd 4







Lenght m.1550 – Pole Position : Right



6



RIGHT SIDE

- +9







Chairman of the Panel

Mr. Oronzo Di Bari

Technical Delegate

Mr. Giuseppe Nunziante Mr. Mario Pacella

Race Director

Mr. Marco Carlino



Heats 07 Laps

Prefinal

08 Laps

Final

08 Laps





You must use YOUR Transponder& UNILOG during each session!! (Practice, Warm up, Heats and Races)



QUALIFYING PRACTICE SESSIONS

In accordance to the timing, 1 Qualifying Practice session is scheduled. (06 MINUTES)

If a Driver stops in the Repairs Area or in the Servicing Park, it will be <u>final</u>. He/she shall not be allowed to start again.



FREE PRACTICES -TIME QUALIFYNG

The Kace Director retains the right to suspend or stop any session - including with the use of the Red Flag - if one or more drivers are deemed to conduct themselves in an incorrect or dangerous manner which may also affect other drivers on the circuit.




• If a Driver starts from the Assembly Area after the intervention of a Mechanic, he will take the start from the back of the formation , irrispective of the number of the Formation Laps .



LIMIT FOR THE MECHANICS ASSISTANCE Before the start of the Heats/Race

<u>3 MINUTES</u> before the scheduled start time, the Mechanics must leave the Assembly Area.

FORMATION LAP



No overtake from the Red Line to the Starting Area



FORMATION LAP

-Slow down and costant speed -It's forbidden to overtake the poleman



STARTING PROCEDURE - FORMATION LAP



No zigzag driving behavior for warm up of tyres
ESPECIALLY from the RED LINE to the Starting Area



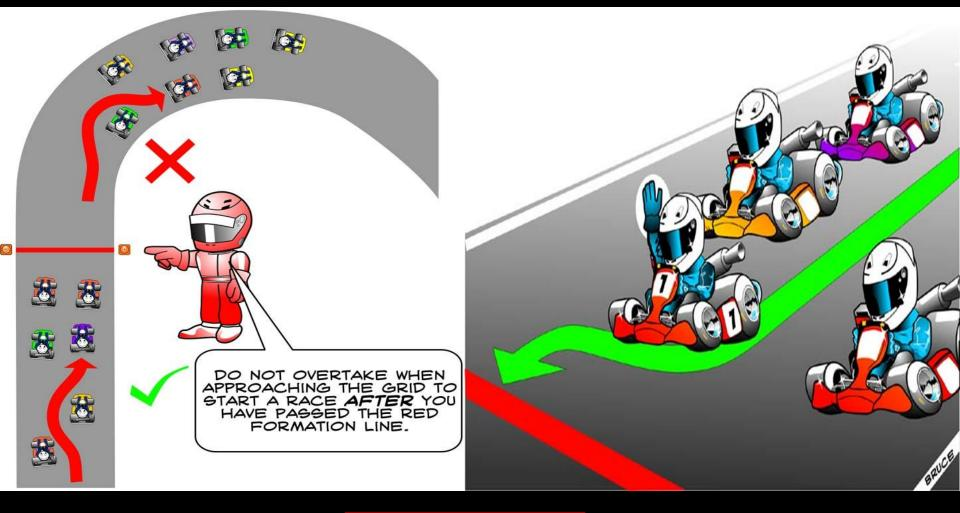






No overtake from the Red Line to the Starting Area







DESIG










SLOW SPEED!!!











Lights OFF = RACE ON

START-LIGHTS












Additional Formation Lap







Time penalty-Starting procedure

For driving out of the start corridor before the lights have been switched off

- Penalty of 3 seconds for partly crossing the corridor
- Penalty of 10 seconds for completely fetting out of the corridor



REPAIR AREA





REPAIR AREA OUT



SLOW SPEEDI Look in the Right Side

NEUTRALISATION DURING A HEAT / RACE



SLOW

NEUTRALISATION DURING A HEAT / RACE






ONE SINGLE LINE BEHIND THE LEADER SLOW SPEED NO OVERTAKE



YELLOW FLAG IMMOBILE – NO OVERTAKE 1 LAP TO RESTART

GREEN FLAG OVERTAKE AFTER CROSS THE FINISH LINE









h) Each lap completed during the neutralisation will be counted as a racing lap.

i) If the race finishes during the neutralisation, the karts will take the chequered flag as usual, without being allowed to overtake.




FLAGS & INFORMATION



Digital Boards and flags track side: same value.



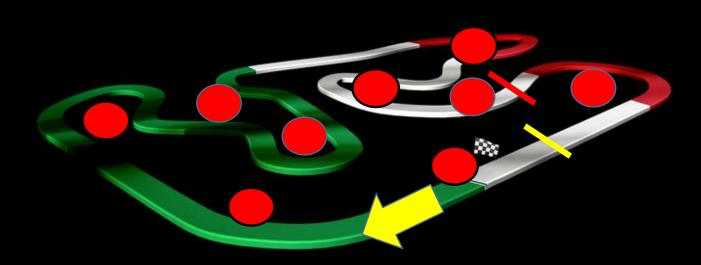








RED FLAG




Slow down and wait the indications from Race Direction

FRONT FAIRING



FRONT FAIRING Out of position



FRONT FAIRING

The black flag with an orange disc will not be shown to a driver if his front fairing is no longer in the correct position.

If the judge of fact reports that the front fairing on one or more karts was no longer in the correct position when the "black and white chequered flag" was waved and the kart(s) concerned crossed the finish line, a time penalty of <u>05 seconds</u> will be imposed on the driver(s) concerned. <u>This time penalty is not susceptible to appeal.</u>





NO PRIVATE ON BOARD CAMERA

WWW.racingsteps.com

On kart and on the helmet is forbidden




UNDER INVESTIGATION

- If the driver don't respect the Sporting Regulation
- If the driver have caused a collision
- If the driver don't respect flag signalling

The Race Control show the panel **UNDER INVESTIGATION**




• DURING PREFINAL & FINAL





SHOWS ONLY ONCE AND THE DRIVER MUST TO THE REPAIR IMMEDIATELY !







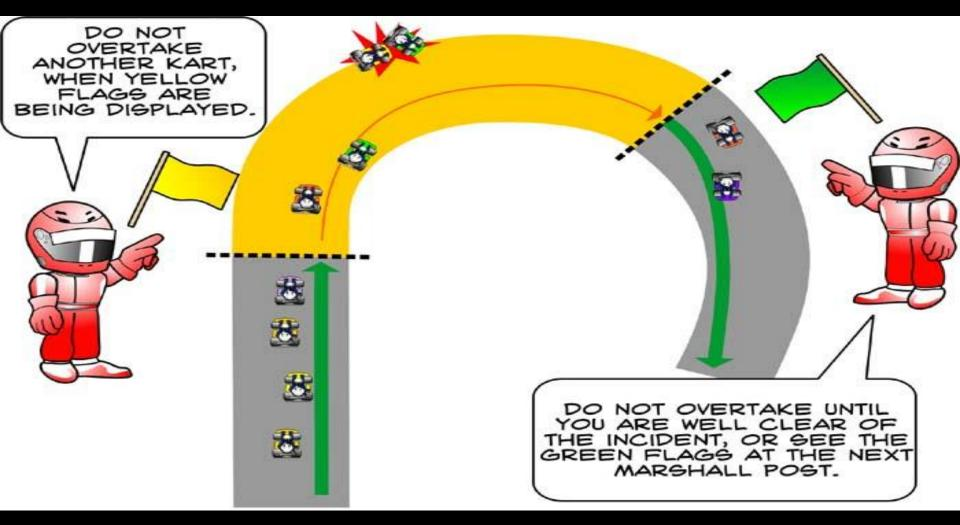
YELLOW FLAG

It is forbidden to overtake in this area









FRONT FAIRING

The black flag with an orange disc will not be shown to a driver if his front fairing is no longer in the correct position.

If the judge of fact reports that the front fairing on one or more karts was no longer in the correct position when the "black and white chequered flag" was waved and the kart(s) concerned crossed the finish line, a time penalty of <u>05 seconds</u> will be imposed on the driver(s) concerned. <u>This time penalty is not susceptible to appeal.</u>






NO PRIVATE ON BOARD CAMERA

WW.racingsteps.com

On kart and on the helmet is forbidden




DURING PREFINAL & FINAL





SHOWS ONLY ONCE AND THE DRIVER MUST TO THE REPAIR IMMEDIATELY !



133



• In the case of a "WET RACE", the choice of tyres will be left to the appreciation of the Drivers; The Race Director reserving the right to use the Black Flag if the deems that a Driver's kart is fitted with the wrong set of tyres and that the Driver is too slow and dangerous for other Drivers. The use of "SLICK" tyres is therefore mandatory in any other case.



- The starting up, running in, warming up or testing of kart engines in the Paddock as well as in the Reserved Areas is strictly prohibited. Offenders will be penalised.
- IN CASE OF WET RACE THE CHOICE OF TIRES IS UP TO THE DRIVER; THERE IS NO OBLIGATION WET TIRES.
- ESPECIALLY IN CASE OF WET RACE, PRE-GRID CLOSES STRICTLY 5 MINUTES BEFORE THE START ,(10 MIN FOR THE FINAL ON GRID)



Only for the Final, starting grid on track Kart, Driver and Mechanic



We wish you a very good weekend